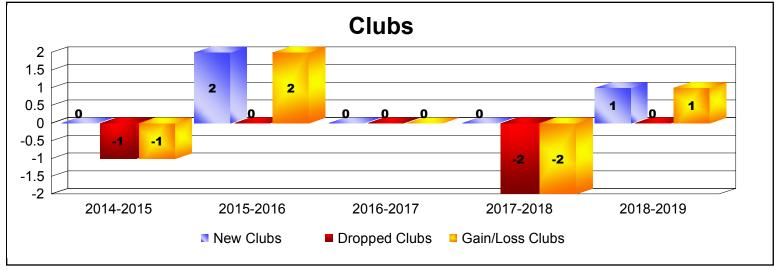
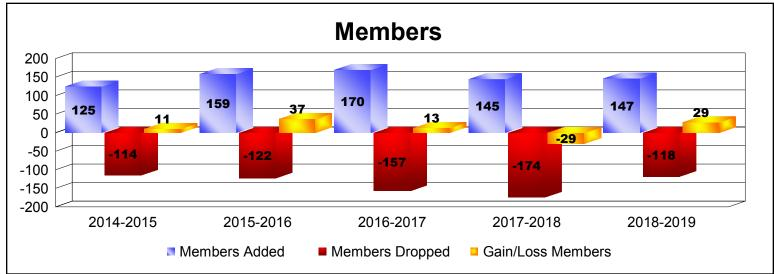
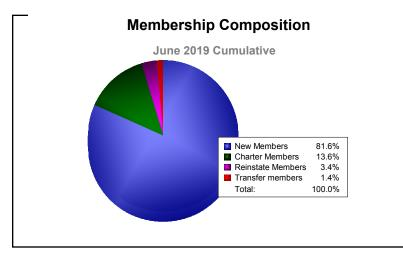
District 11 D2

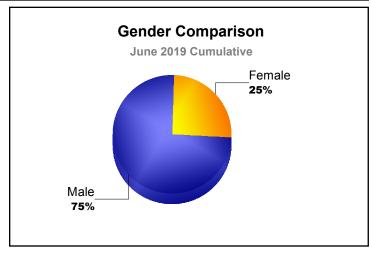
As of June 2019 Cumulative

| Year | New Clubs | Dropped Clubs | Gain/ Loss Clubs | New Members | Charter Members | Reinstate Members | Transfer Members | Total Member Added | Total Members Dropped | Gain/ Loss Members |
|-----------|--------------|------------------|------------------------|----------------|--------------------|----------------------|---------------------|--------------------------|-----------------------------|--------------------------|
| 2014-2015 | 0 | -1 | -1 | 105 | 1 | 5 | 14 | 125 | -114 | 11 |
| 2015-2016 | 2 | 0 | 2 | 111 | 41 | 2 | 5 | 159 | -122 | 37 |
| 2016-2017 | 0 | 0 | 0 | 155 | 0 | 8 | 7 | 170 | -157 | 13 |
| 2017-2018 | 0 | -2 | -2 | 132 | 1 | 7 | 5 | 145 | -174 | -29 |
| 2018-2019 | 1 | 0 | 1 | 120 | 20 | 5 | 2 | 147 | -118 | 29 |
| Average | 1 | -1 | 0 | 125 | 13 | 5 | 7 | 149 | -137 | 12 |









MBR0065 Page 1 of 1 10/3/2019 3:06:50PM